Hard Nee Compressor Algorithm for Semantic Image Compression

A. Nagarajan,
Associate Professor
Dept of Master of Computer Application
PSNA College of Engineering &Technology
Dindigul.

Dr.K.Alagarsamy,
Associate Professor
Dept of MCA, Computer Center
Madurai Kamaraj University
Madurai.

Abstract:

In previous work with different compression techniques are shows results with less efficiency. Compression starts based on some ordinary encryption techniques implementation. Compression stage shows many problems with storage. These problems we are consider as good challenges in this paper implementation. Now we compress using semantic compression based techniques. No such pixels without loss it can completely compressed here in implementation process. We introduces on good hard nee compressor. Compressor compresses the data like progressive resolution and compression (PSC). PSC shows the results with quality and maintains the data storage is very less. PSC compress based image transmission shows from client to server representation. We find out target results in destination. We compare previous techniques compression present techniques. compression Present compression techniques show good scalable and efficient results.

Keywords: Hard nee compressor algorithm, Progressive resolution and compression technique, semantic data.

Introduction:

We discuss about different digital technologies in compression techniques. Hard nee compressor is power compression as a meaningful image. It cans implements in different number of applications with powerful results identification. Destination side shows the results like good reflection image representation process. Different kind's good sensor devices are not provides good results. Now we start the compression with web services in compression stage environment process. It can focus stress on data storage environment process.

Stress on data storage identification using hard nee compressor as a new technique for compressing the data for transmission and data storage. Web services are creating the content process, objects identification and publish the content of information. These compression types different operations works on different protocols in physical layer. Physical layer provides good accessing of the content for compression purpose.

In different number of sections discuss about related work about the compression techniques. After related work next we discuss about different stages in implementation. Next final specification of

results like transmission environment with client and servers exchanges of data resources.

II. Related Work:

Here we are discussing about different compression techniques based less data storage methodologies and different formats of compression ratio discussion.

Now first introduce one good compression international standard technique [1]. Any image selects for compression with JPEG and it can provide high quality image like loss less image. Original image compress data storage 500KB. Suppose in large image half part of the image compresses and occupies the data storage is 40KB and full image compressed data storage image occupies like only 11kb process. In this compressed environment some of the pixels show results as a redundancy results. Prediction of pixels time representation shows the results as a errors in output image. It can take more transmission time specification process. We are finding out some other problems in spatial allocation and transmission allocation process [2]. Receiver side fined out noisy ratio specification like approximate representation 35%.

Another Compression format JPEG 2000 for encoding the image data [6]. Image encoding data store in transmission data storage. It can save the memory at most 60% space. Storage image contains the occupied space that is called as factor of 2.9. Under

compression format it cannot store any kind of colors representation process.

Next technique compression generation possible with Fourier Wavelet transform. It is works based on frequency based environment procedure. Frequency allocation sometimes is less according to that to gets the noisy in compression environment. But it can store compressed image as memory content contains high. Using extra frequency allocation removes the noisy environment in image specification process.

Another compression technique represents as a SPIHT (Set partitioning hierarchical trees) compression technique storage allocation as a memory. It can start the encryption process region by region specification process. Every region stores the encryption data in storage channel. It can occupy the more amount of space. It can contain more amounts of PSNR and BER. It can [8] encode the data very poorly in implementation part.

GIF represents as a animation based images compression environment we are create in implementation. It is limited to less number of colors encryption only. It is good storing details of colors representation process under compression. It can show the quality as a poor locations environment process. Under compression contains less PSNR.

Next and final compression algorithm is called as RLC (Run Length Encoding procedure). Whatever provide the

input data of image after compression also it can contains same image data. It can maintain original image data storage procedure process. It is very less scalable under encryption of data.

These are existing compression are not provides sufficient compression results. Now we are introduces the one new compression technique in image transmission under network channels.

III. New Implementation Idea:

Any image compression purpose introduces one new compression technique that is called as resolution progressive compression (RPC). In Compression stage starting time how much energy levels are maintain, till end of the encryption also maintain the same energy levels. These types of energy utilization are called virtual energy. Till compress the total image produces constant energy levels. RPC combines to compress the image using slepian wolf coding and some kind of encryption techniques also. It is high quality encryption and compression technique.

Virtual energy based Gaussian surface provides good smoothness results. After compression of all techniques implementation finds statistical out performance. It is the local statistics based compression environment. According Previous statistics for increasing the statistical performance implement markov and stochastic process chain. It can provide to shows the results are less PSNR and BER value. It can occupy the

ISSN: 2249-2615

compression data storage compare to all compression techniques to it is less. Using Local statistics implementation provides the compress data as a maximized data. Local statistics works based on expectation and maximization algorithm. It can follow the data storage as a less amount memory. It can takes less amount of transmission time. It can deliver the data in destination as a quality data specification.

IV. Analysis:

Compression contains different stages. Stage1: First select image and find out noisy or redundant bits in different number locations using spatial domain. Remove noisy bits or redundant bits from the image. Stage2: Next to perform the compression environment using **RPC** mechanism and slepain wolf coding. Stage2 works maximum to gets likelihood compression of image. This type of compression technique provides as a quality compression. Stage3. Using compression image stage starts for transmission that's why store the image. It can takes less amount time for delivering the content in destination. Stage4. In Destination image find out local statistics about image in destination encryption image. Stage5. In each and every stage increases the energy levels. Those kinds of energy levels are virtual energy based results. Slowly increases the statistical performance value in destination value with feedback environment using stochastic process. Compare to all other stages virtual energy base stage is best stage. That is called as stage5.

All stages are works properly and provides final optimal image as a compressed image. Different stages are works hierarchical manner and provide best results in destination point. This kind of analysis compression provides the best results compare to all other compression techniques in different fields like storage and quality.

V. Implementation Design:

Now introduce we one new compressor that is called hard knee compressor representation. It can start the implementation threshold based compression environment. Threshold based compression results identified with progressive, resolution and compression techniques. We implement one new hard nee compressor algorithm.

V.1 Client Side Working Procedure:

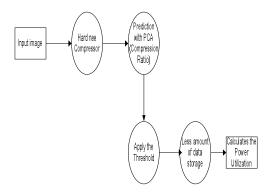


Fig1: Client Side Compression image

Select one of the image as a input image for transmission purpose from client to server. First we discuss about client input image process with compressor. This

ISSN: 2249-2615

compression image can store using semantic data storage. Semantic data storage process can communicate with web services. Web services using compression environment takes less amount of time for transmission of image in network. In semantic data storage implement one new processor that is called nee compressor environment hard process. Compare to all compression techniques threshold based compression provides best results in implementation. Threshold based compression prediction possible using PCA. There is no large amount of data storage at a time in compression memory. After compression of data by data compression technique, this amount of data is ready to transfer from client to server. This same input data is ready to transfer and in destination. Destination users are expecting same kind of target results whatever client or source contains the image.

V.II Transmission Stage through Channels:

In network channels for transmission we need to require some kinds of frequency signals utilization. Using Frequency signals distribute the data efficiently in destination. Signals are trying tuning the compression data transmission equipment environment stage. Every frequency signal falling environment gain the results in destination point specification and specialization results. Is there any fair in transmission then it can allocates in another channel. Is there any hard problem in transmission then it can reallocate in to another channel efficiently. Total data transmits as a optimal solution.

V.III Receiver side Decompression Image:

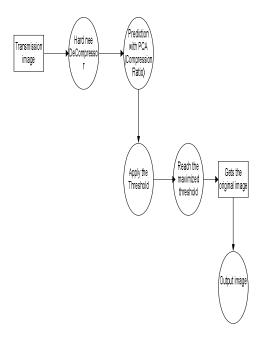


Fig2: Receiver side original image without loss of pixels

Till deliver the image in destination collect the pixels using virtual energy based results. In receiver side apply hard nee decompressor. Semantic data results are reaches to destination for identification of final results. It can reaches to destination perfect threshold results. Receiver side user expects maximum threshold. Once reaches the maximum threshold it is original image. After reaches the image we are calculates the cost results specification process.

Results and Discussion:

ISSN: 2249-2615

Using semantic web provides the compression environment with less data storage. It can compression as meaningful data. It can utilize the transmission of content with less power utilization

environment. It is very secure also. Under transmission it can transmits as meaningful data. Total data it can reach to destination point. Compare to all compression techniques provides 30% less amount of data storage implementation. It can contains noisy ratio also very less. We find out destination results with less PSNR and BER.

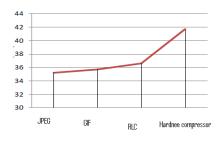


Fig 3: Comparison results with different kinds of techniques.

Conclusion:

We are discussing about different compression techniques and find out analysis results in destination. Now we introduces the new compression techniques with web services based compression process. It can show the better quality results and provides as a closely optimal image results in destination point. Threshold based progressive compression and resolution image provides good target results in destination. This is the high quality compression with less amount of energy and cost specification.

References:

- 1. A. Said, W.A. Pearlman, "A new, fast, and efficient image codec based on set partitioning in hierarchical trees", IEEE Trans. on Circuits and Systems for Video Technology, vol. 6, 243-250, 1996.
- [17] H.S.Chu, "A very fast fractal compression algorithm", M.S. Thesis, National Tsing Hua University, June. 1997.
- 3. Y. Fisher, Editor, "Fractal Image Compression: Theory and Applications", Springer-Verlag, 1994.
- 4. A.E. Jacquin, "Image coding based on a fractal theory of iterated contractive imagetransformations". IEEE Trans. on Image Processing, vol. 1, pp.18-30, 1992.
- 5. The JPEG Still Picture Compression Standard, 2010
- 6. Barnas International Pvt Ltd Compression Techniques, 2011
- 7. A Review of Image Compression and Comparison of its Algorithms, 2011
- 8. Digital Image and Video Compression Techniques, 2003
- 9. STORAGE ADVANTAGES FOR JPEG 2000 OVER JPEG PYRAMID, 2009
- 10. Data Compression by Wavelet Transforms, 2008
- 11. Compression of Hyper Spectral Images Using SPIHT Algorithm
- 12. Web service based data storage, 2011
- 13. WWW.Google.com

ISSN: 2249-2615